

### International Interdisciplinary Congress on Renewable Energies, Industrial Maintenance, Mechatronics and Informatics Booklets



RENIECYT - LATINDEX - Research Gate - DULCINEA - CLASE - Sudoc - HISPANA - SHERPA UNIVERSIA - Google Scholar DOI - REDIB - Mendeley - DIALNET - ROAD - ORCID

# Title: Reliability modeling based on Maximum Entropy and non-central moments as an alternative for RCM schemes or replaceable systems

Authors: PEREZ-GOMEZ-GAONA, Octavio, VAZQUEZ-CARDONA, Vanessa, GONZALEZ-GONZALEZ, David and PRAGA-ALEJO, Rolando

Editorial label ECORFAN: 607-8695 BCIERMMI Control Number: 2022-01 BCIERMMI Classification (2022): 261022-0001

Pages: 6
RNA: 03-2010-032610115700-14

#### ECORFAN-México, S.C. **Holdings** 143 – 50 Itzopan Street Mexico Colombia Guatemala La Florida, Ecatepec Municipality Bolivia Cameroon Democratic Mexico State, 55120 Zipcode www.ecorfan.org Phone: +52 | 55 6|59 2296 Spain Republic El Salvador Skype: ecorfan-mexico.s.c. Taiwan Ecuador of Congo E-mail: contacto@ecorfan.org Facebook: ECORFAN-México S. C. Peru **Paraguay** Nicaragua Twitter: @EcorfanC

## Introduction and settlement of the problem.

En el marco de trabajo del mantenimiento centrado en confiabilidad (RCM) es usual contar con dificultades relativas a la frecuencia de falla de componentes vitales utilizados en la industria.

$$f(x) = \frac{\beta}{\eta} \left(\frac{x}{\eta}\right)^{\beta - 1} e^{-\left(\frac{x}{\eta}\right)^{\beta}}; x \in [0, \infty]$$

$$\hat{\eta} = \left(\frac{1}{r} \sum_{i=1}^{n} t_i^{\beta}\right)^{1/\beta}$$

$$R(T) = 1 - F(x \le T)$$

Al mismo tiempo, los planes de mantenimiento representan una inversión en activos fijos, entrenamiento de personal y suministro de repuestos que supera en ocasiones lo que las medianas empresas pueden costear al corto plazo.

## Methodology

**Definición**: Principio de máxima entropía:

«La entropía estadística de un sistema aleatorio alcanza el máximo compatible con las restricciones impuestas»

$$\frac{d}{dx}\frac{\partial F}{\partial y'} - \frac{\partial F}{\partial x} = 0$$

 $f(t) = Ae^{-\varphi(t)}$ 

Multiplicadores de Lagrange.

$$\int_{-\infty}^{\infty} \frac{d}{dt} f dt = 0$$

$$\int_{-\infty}^{\infty} t^n \frac{d}{dx} f dt = \lambda_k k \sum_{k=1}^{N} \int_{-\infty}^{\infty} t^{k+n-1} f dt$$

Densidad de probabilidad generalizada.

$$S(P,P') = -\int f(t) \ln [f(t)] dt$$

$$\int f(t) dt = 1$$

$$\int t^k f(t) dt = \mu_k$$

$$F(f,f',t) = -f(t)\ln[f(t)] - \sum_{i=1}^{n} \lambda_k t^k f(t)$$

$$\int_{-\infty}^{\infty} \frac{d}{dt} f dt = 0$$

$$\int_{-\infty}^{\infty} t^{n} \frac{d}{dx} f dt = \lambda_{k} k \sum_{k=1}^{N} \int_{-\infty}^{\infty} t^{k+n-1} f dt$$

$$\begin{pmatrix} \mu_{1} & \cdots & \mu_{N-1} \\ \vdots & \ddots & \vdots \\ \mu_{N+1} & \cdots & \mu_{2N} \end{pmatrix} \begin{pmatrix} \lambda_{1} \\ \vdots \\ N\lambda_{N} \end{pmatrix} = \begin{pmatrix} 0 \\ 1 \\ 2\mu_{2} \\ \vdots \\ (N+1)\mu_{N} \end{pmatrix}$$

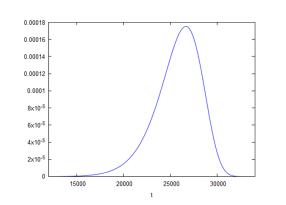
### Results

23880	
24210	
27212	
25731	
25687	
28213	
25231	
21782	
33121	
25103	

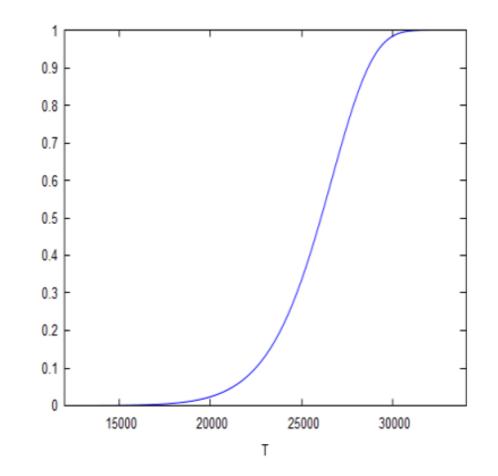
#### Análisis Weibull

 $\eta$ =26818.4;  $\beta$ =12.7290

$$W(t) = 5.436 \times 10^{-59} t^{11.729} e^{-4.27 \times 10^{-57} t^{12.73}}$$



Modelo Weibull	parámetros	MTTF
$R(T) = e^{-\left(\frac{x}{\eta}\right)^{\beta}}$	η=26818.4	~25700hrs
	β=12.7290	h(t)>26000hrs



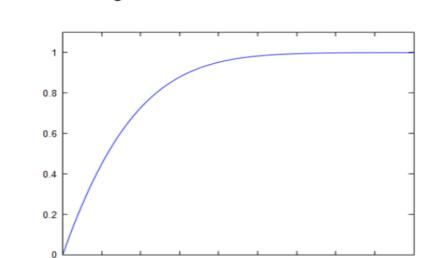
### Reinterpretando la muestra.

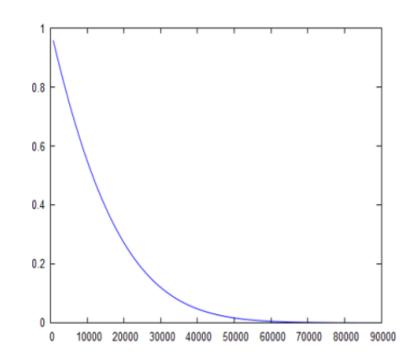
En esta sección reinterpretan los datos para compararlos con los resultados de la sección anterior.

Para estimar los momentos de los datos censurados, se utilizará el MTTF que se obtiene del análisis Weibull asumiendo que los parámetros de media y varianza no se desvían mucho de los que predice el análisis Weibull

 $\mu_2 = \int_0^\infty (t - \mu_1)^2 W[\eta, \beta] dt + \sum_{k=1}^N |\phi(\mu_i)|$ 

$$\mu_1 = 26818.4; \mu_2 = 6079355.823$$

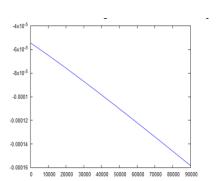




El estado de la investigación indica que es posible elaborar planes de mantenimiento centrados en confiabilidades con la herramienta desarrollada hasta este punto.

### Conclusions

$$h(t) = \frac{d}{dt} ln(R(t))$$



Con ambos modelos, al rededor del 84% de las ocasiones en las que se permita a las válvulas operar por encima de las 28000 horas, *la probabilidad de falla es muy alta*.

Por otro lado, dado que el lenguaje formal de la probabilidad es la teoría de la medida, no se puede descartar el incursionar en este campo

### References

[5] SHANNON, CLAUDE ELWOOD. «A mathematical theory of communication». (1948) Bell System Technical Journal 27 (379-423 and 623-656). https://doi.org/10.1002/j.1538-7305.1948.tb01338.x

[6] PETER J. OLVER, The Calculus of Variations. (2021). (<u>textbook</u> http://www.math.umn.edu/~olver, https://www-users.cse.umn.edu/~olver/ln\_/cv.pdf)

[7] XIMING WU, Calculation of maximum entropy densities with application to income distribution. Department of Agricultural and Resource Economics, University of California at Berkeley, Berkeley, CA 94720, USA, and Department of Economics, University of Guelph, 'Guelph, Ont., Canada. (2003) https://doi.org/10.1016/S0304-4078(03)00114-3

[8] XU ZHI-JUN, ZHENG JUN-JIE, BIAN XIAO-YA, LIU YONG. A modified method to calculate reliability index using maximum entropy principle, School of Civil Engineering & Mechanics, Huazhong University of Science and Technology, Wahn 430074, China. School of Civil Engineering and Architecture, Henan University of Technology, Zhengzhou 450052, China. Department of Civil Engineering, National University of Singapore, Singapore 119223, Singapore. (2013) https://doi.org/10.1007/s11771-013-1584-x

[9] HEHUA ZHU A, YULONGZUO A, XIAQIINIL IIANDENG, XIAOYINGZHUAN Estimation of the fracture diameter distributions using the maximum entropy principle, School of Resources, Safety, Engineering, Central South University, Changsha 4 10083, China. (2014) https://www.sciencedirect.com/science/article/sbs/pii/\$1355160914002469

[10] MANUEL R. PIÑA-MONARREZ A, MIRIAM L. RAMOS-LÓPEZ, ALEJANDRO ALVARADO-INIESTA & REY D. MOLINA-ARREDONDO Robust sample size for weibull demonstration test plan. Universidad Autónoma de Ciudad Juárez, Chihuahua, México. (2014) https://doi.org/10.15446/dyna.v83n197.44917

[11] JUN XUA, FAN KONGB Adaptive scaled unscented transformation for highly efficient structural reliability analysis by maximum entropy method

Department of Structural Engineering, College of Civil Engineering, Hunan University, Changsha 410082, PR China (2019) https://doi.org/10.1016/j.strusafe.2018.09.001

[12] ARFKEN & WEBER, Mathematical Methods for Physicist, Elsevier, 2004, ISBN-10: 0-12-059876-

[13] B. DODSON, D. NOLAN, Reliability Engineering Handbook, Marcel Dekker, Quality Publishing, (1999). ISBN 0-8247-0364-2

[14] OCTAVIO P. GAONA; DAVID S. GONZALEZ-GONZALEZ, Maximum entropy model applied to Reliability Centered Maintenance Scheme for replaceable systems, (2020) <a href="https://doi.org/10.1109/iCMEAE.2019.00033">https://doi.org/10.1109/iCMEAE.2019.00033</a>

[15]Chen, B. Y., Kou, Y., Zhao, D., Wu, F., Wang, L. P., Liu, G. L., Maximum entropy distribution f unction and uncertainty evaluation criteria. China Ocean Eng., 35(2): 238–249, doi: https://doi.org/10.1007/s13344-021-0021-4 (2021)

249, dor: https://doi.org/10.100//si13344-021-0021-4 (2021)
[Id]THRCIN, V. F. On the computation of multidimensional integrals by the monte-carlo method, Theory of Probability and Its Applications, 16(4), 738-743 (2006)
https://doi.org/10.1137/1116083

 M. JASIULEWICZ-KACZMAREK Practical aspects of the application of RCM to select optimal maintenance policy of the production line. (2015), Poznan University of Technology, Poznan, Poland, https://doi.org/10.1201/b17399

[2] SURYONO, M.A.E; ROSYIDI, C.N. Reliability Centred Maintenance (RCM) Analysis of Laser Machine in Filling Lithos at PT X M A E., (2018) Department of Industrial Engineering, Universitas Sebelas Margt, Indonesia. https://iopscience.iop.org/article/10.1088/1757-899X/319/1/012020/pdf

[3] SARAH LUKENS and MATT MARKHAM, Data-driven Application of PHM to Asset Strategies (2018) Digital, San Ramon, CA, 24013, USA <a href="https://www.researchgate.net/profile/Sarah-Lukens/publication/327318146">https://www.researchgate.net/profile/Sarah-Lukens/publication/327318146</a> Data-

driven Application of PHM to Asset Strategies/links/5b87f5a74585151fd13c865c/Data-driven-Applicationof-PHM-to-Asset-Strategies.pdf

[4] CONTO LOPEZ, GONZALEZ <u>ALVAREZ</u>, <u>Statistical</u> control of the mean in presence of intervalcensored data. (2018) Ciencia en Desarrollo, <u>Nelfi</u>, vol.9, n.1, pp.89-96. ISSN 0121-7488. <a href="http://www.scielo.org.co/scielo.php?pid=S0121-74882018000100089&script=sci">http://www.scielo.org.co/scielo.php?pid=S0121-74882018000100089&script=sci</a> abstract&tlng=en



#### © ECORFAN-Mexico, S.C.

No part of this document covered by the Federal Copyright Law may be reproduced, transmitted or used in any form or medium, whether graphic, electronic or mechanical, including but not limited to the following: Citations in articles and comments Bibliographical, compilation of radio or electronic journalistic data. For the effects of articles 13, 162,163 fraction I, 164 fraction I, 168, 169,209 fraction III and other relative of the Federal Law of Copyright. Violations: Be forced to prosecute under Mexican copyright law. The use of general descriptive names, registered names, trademarks, in this publication do not imply, uniformly in the absence of a specific statement, that such names are exempt from the relevant protector in laws and regulations of Mexico and therefore free for General use of the international scientific community. BCIERMMI is part of the media of ECORFAN-Mexico, S.C., E: 94-443.F: 008- (www.ecorfan.org/booklets)